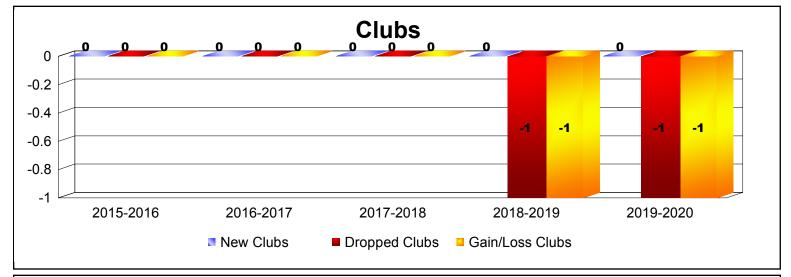
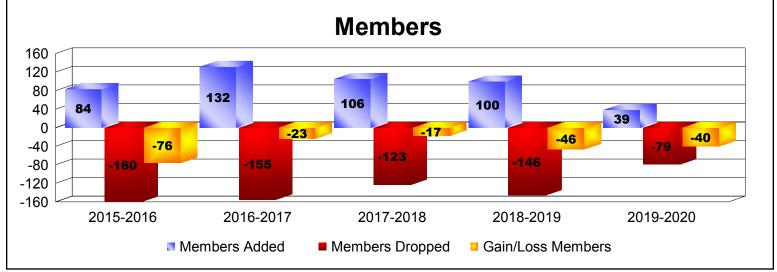
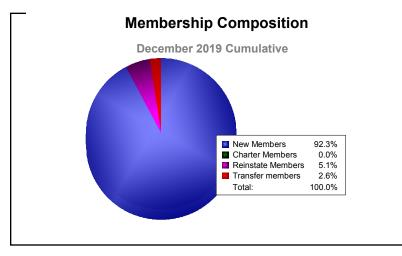
District 13 OH7

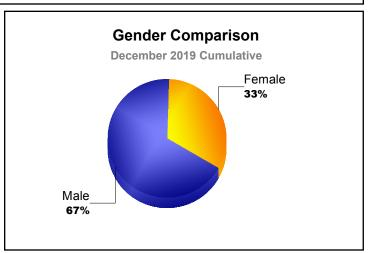
As of December 2019 Cumulative

Year	New Clubs	Dropped Clubs	Gain/ Loss Clubs	New Members	Charter Members	Reinstate Members	Transfer Members	Total Member Added	Total Members Dropped	Gain/ Loss Members
2015-2016	0	0	0	70	0	0	14	84	-160	-76
2016-2017	0	0	0	122	2	2	6	132	-155	-23
2017-2018	0	0	0	99	0	2	5	106	-123	-17
2018-2019	0	-1	-1	83	0	14	3	100	-146	-46
2019-2020	0	-1	-1	36	0	2	1	39	-79	-40
Average	0	0	0	82	0	4	6	92	-133	-40









MBR0065 Page 1 of 1 1/6/2020 4:34:44AM